

River Valley School District

LITERACY LEADERSHIP: A DATA DRIVEN APPROACH TO FAMILY **ENGAGEMENT IN SCHOOLS AND COMMUNITIES**



SS Sci 92%

54 All **41** EcD Parents in Labor Force

*NCES

40 All

44 All

54 All

2023 Academic Achievement

(% proficient/advanced) - WI DPI ELA 3rd Grade - 35

29 EcD

34 EcD

43 EcD

83.7%

Broadband

Internet

9 SwD

15 SwD

17 SwD

16 SwD

Households with

NCES

Students enrolled Race/Ethnicity (%) White

1090

Black Hispanic Other & Two or More 2 **Student Groups (%) EcD** 36 SwD 16 EL



93



8842

Community

Population

White

Hispanic

Race/Ethnicity (%)

94





Family Type

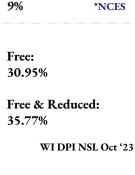
Married Couple

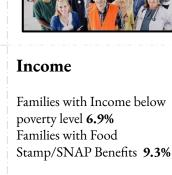
Cohabitating Couple

Female Householder

71%

12%





Data sources: DPI.


*NCES Specifically pertains to

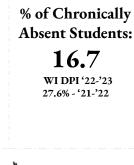
families/parents of children

NCES Profiles

in public school

*NCES







Adult Educational

Attainment

Some College or Associate's Degree 32%

Less than High School 3.9%

High School Graduate 26.3%

BA Degree or Higher 37.7%

*NCES

River Valley School District